Austin Multifamily Market Overview

- Austin is one of the nation's fastest-growing cities, with an annual growth rate of 1.4% from 2023 to 2024
- Austin is the 11th best performing among the top 50 metros, adding 27,300 jobs, or 2.0% growth, in the year ending in September²
- The market has reported several positive developments that indicate stability has been achieved and recovery is on the horizon, notably: a decline in the number of excess apartments being delivered into the market, strengthening year-to-date net absorption (20,229 units) and stabilized occupancy
- Austin will continue to see demand grow due to several factors, including companies building out supply chains along the I-35 trade corridor and technology and advanced manufacturing companies expanding their regional investments and job growth that will occur as these efforts gain momentum; notable examples include the completion of Samsung's fabrication facility in nearby Taylor and Tesla expanding its Gigafactory by 50%

1 - Moody's Analytics; 2 - USBLS



Central Texas Multifamily Capital Markets

Investment Sales

Patton Jones Vice Chairman t 512-637-1213 patton.jones@nmrk.com

Andrew Childers Senior Managing Director t 512-637-1269 andrew.childers@nmrk.com Jim Young Senior Managing Director t 512-637-1265 jim.young@nmrk.com

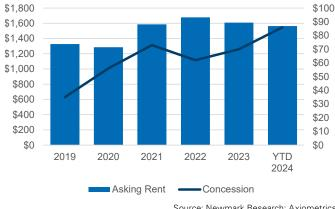
Steven Boice Director t 512-637-1215 steven.boice@nmrk.com Matt Michelson Executive Managing Director t 512-635-0420 matt.michelson@nmrk.com

Debt & Structured Finance

Matt Greer Vice Chairman t 512-637-1236 matt.greer@nmrk.com Andrew Dickson Managing Director t 512-637-1237 andrew.dickson@nmrk.com

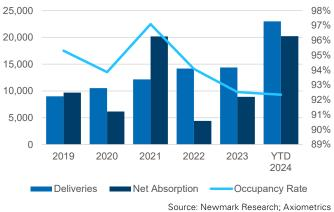
Andrew Wilson Director t 512-637-1268 andrew.wilson@nmrk.com Chase Easley Director t 512-676-5529 chase.easley@nmrk.com

3Q24 AUSTIN MULTIFAMILY MARKET SNAPSHOT

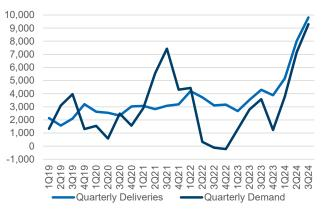


ASKING RENTS & CONCESSIONS





DELIVERIES VS DEMAND, QUARTERLY



Source: Newmark Research: Axiometrics

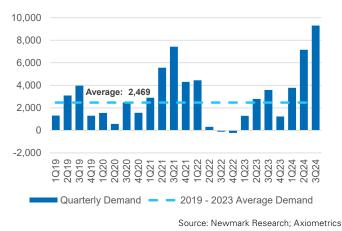
RENT VS CONCESSION GROWTH, QUARTERLY



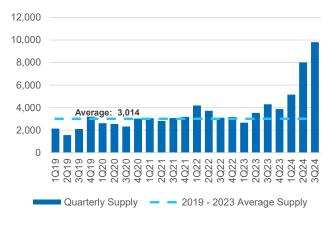
Source: Newmark Research; Axiometrics

nmrk.com

MF DEMAND VS 2019-2023 AVG DEMAND



MF DELIVERIES VS 2019-2023 AVG DELIVERIES



Source: Newmark Research; Axiometrics

Newmark Central Texas

2530 Walsh Tarlton Ln. Suite 200 Austin, TX 78746 t 512-342-8100

All information contained in this publication is derived from sources that are deemed to be reliable. However, Newmark has not verified any such information, and the same constitutes the statements and representations only of the source thereof, and not of Newmark. Any recipient of this publication should independently verify such information and all other information that may be material to any decision that recipient may make in response to this publication, and should consult with professionals of the recipient's choice with regard to all aspects of that decision, including its legal, financial and tax aspects and implications. Any recipient of this publication may not, without the prior written approval of Newmark, distribute, disseminate, publish, transmit, copy, broadcast, upload, download or in any other way reproduce this publication or any of the information it contains. This document is intended for informational purposes only and none of the content is intended to advise or otherwise recommend a specific strategy. It is not to be relied upon in any way to predict market movement, investment in securities, transactions, investment strategies or any other matter.

Source: Newmark Research; Axiometrics